



#### **Load Cell Signal Conditioner**

D/A

**RS-485** 

CAL US CE CA



The TD-SC1 is a thin, lightweight signal conditioner for strain gauge transducers. This converts a minute signal from a transducer into information required for control and outputs it.

In recent years, the introduction of IoT in production factories has accelerated rapidly. With the demand for improved productivity through centralized management, the load cell signal conditioner TD-SC1 series, which is equipped with various functions as standard and realizes high cost effectiveness, meets that need.



### **Fastest in Class**

Sampling of 20,000 times/second by high-speed CPU

# Thin and Lightweight

Compact design (W30 x H85 x D110mm) + lightweight (210g)

# Safety **Standard**

Compliant with CE & UKCA marking and UL standards that can be used worldwide

### **Easy and** Convenient

Supports the plug-and-play function

"TEDS" that automates calibration

# Selectable Network

**Maintenance** 

Load cell overload is notified

by Status LED

Easy to Use Setting by PC via USB connection

(Available a simple calibration function on the main unit)

RS-485, CC-LINK\*, EtherNet/IP™ \* Supporting various fieldbuses \*Under planning.

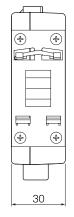
https://loadcell.jp/en

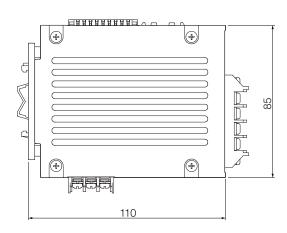
Specifica	tions	
Bridge voltage		DC 5V / 10V ±10% (30mA current maximum, remote sense can be used)
Signal input range		±5.0mV/V
Equivalent Input /TEDS	Calibration range	0.05mV/V to 5.0mV/V
	Calibration precision	Within 0.1% F.S. (when using 1m standard TEAC Ø8, 6-core shielded cable with $350\Omega$ impedance, 10V BV and 5mV/V setting)
Precision	Linearity	Within 0.01% F.S. +1 digit (when input is 5mV/V)
	Zero drift	Within 0.5μV/°C (Input conversion value)
	Gain drift	Within ±0.005% F.S/°C
A/D conversion		24-bit, 20000 times per second
Digital filter		OFF/3/10/30/100/300/1000Hz (-6dB/oct)
Moving average		OFF / 2 to 2048 times
TEDS function		IEEE1451.4 class 2 mix mode interface / Loading, Rewriting, Restoring
Display		Status display by LED on the front of the main unit
Comparisor	n Setting	HI, LO
function	Setting range	-99999 to 99999
Hold function		Sampling, Peak, Bottom, Zone definition (Peak, Bottom)
Control inpu	Input signal	Hold, Digital zero, Clear (Photocoupler Insulation)
		Load judgment (HI/OK/LO), NPN open collector (Photocoupler Insulation)
	USB Serial	Main unit setting by dedicated application.
Output	TD-SC1 (D/A)	Voltage: 0 - ±10V Current: 4 - 20mA
	TD-SC1 (485)	A+, B- (Photocoupler Insulation), TRM, SG
	TD-SC1 (E/IP)	(TBD)
	TD-SC1 (CCL)	(TBD)
Power supply		Ratings: 24V DC ±10% 7W
Operating temperature range		0°C to 40°C
Storage temperature range		-20°C to 60°C
Operating humidity range		85% RH or less (without condensation)
Applicable standards		CE marking, UKCA marking, FCC (Class A), UL61010-1
External dimensions (W×H×D)		Approx. 30 × 85 × 110mm (without protrusions)
Weight		Approx. 210g
How to install		Support for 35mm wide top hat type rails (DIN rail mounting)
Options		AC adapter (AC100 to 240V, compliant to the safety standards of Japan and North America)

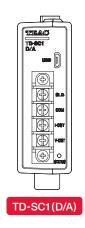
1 III CI	rangement (common)	Jai toj
Terminal	Signal	Description
1	TEDS	TEDS memory signal
2	GND	TEDS memory signal ground
3	+EXC (A)	Excitation voltage +
4	+SENS (F)	Remote sense +
5	-SIG (B)	Input signal –
6	-EXC (C)	Excitation voltage –
7	-SENS (G)	Remote sense –
8	+SIG (D)	Input signal +
9	SHIELD (E)	FG
10	SHIELD (E)	FG
11	D/Z	Digital zero
12	HOLD	Hold start signals
13	CLEAR	Clearing the hold
14	Comparison judged HI	High limit judgment output
15	Comparison judged LO	Low limit judgment output
16	Comparison judged OK	OK judgment output
17	Power supply for control input signal (+)	Input +24V
18	Power supply for control input signal GND	Connect with 0V

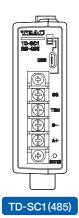


#### Dimensions Unit: mm













\*Under planning

**TEAC CORPORATION** 

1-47 Ochiai, Tama-shi, Tokyo 206-8530, Japan

E-mail: cs\_ipd@teac.jp Web: https://loadcell.jp/en/ TEAC America, Inc., E-mail: datarecorder@teac.com TEAC EUROPE GmbH.

E-mail: info@teac.eu

TEAC SALES & TRADING (ShenZhen) CO., LTD.

E-mail: teacservice3@teac.com.cn